HANDBOOK ON TREE MANAGEMENT	
ADDENDING A DE COMPANION DE COM	
APPENDIX 14 - Proper Planting Practice – Staking and Guying	
APPENDIX 14 - Proper Planting Practice – Staking and Guying	
APPENDIX 14 - Proper Planting Practice – Staking and Guying	
APPENDIX 14 - Proper Planting Practice – Staking and Guying	
APPENDIX 14 - Proper Planting Practice – Staking and Guying	
APPENDIX 14 - Proper Planting Practice – Staking and Guying	
APPENDIX 14 - Proper Planting Practice – Staking and Guying	
APPENDIX 14 - Proper Planting Practice – Staking and Guying	
APPENDIX 14 - Proper Planting Practice – Staking and Guying	
APPENDIX 14 - Proper Planting Practice – Staking and Guying	
APPENDIX 14 - Proper Planting Practice – Staking and Guying	
APPENDIX 14 - Proper Planting Practice – Staking and Guying	
APPENDIX 14 - Proper Planting Practice – Staking and Guying	
APPENDIX 14 - Proper Planting Practice – Staking and Guying	
APPENDIX 14 - Proper Planting Practice – Staking and Guying	
APPENDIX 14 - Proper Planting Practice – Staking and Guying	
APPENDIX 14 - Proper Planting Practice – Staking and Guying	
APPENDIX 14 - Proper Planting Practice – Staking and Guying	
APPENDIX 14 - Proper Planting Practice – Staking and Guying	
APPENDIX 14 - Proper Planting Practice – Staking and Guying	
APPENDIX 14 - Proper Planting Practice – Staking and Guying	
APPENDIX 14 - Proper Planting Practice – Staking and Guying	
APPENDIX 14 - Proper Planting Practice – Staking and Guying	
APPENDIX 14 - Proper Planting Practice – Staking and Guying	

# **Proper Planting Practice Staking and Guying of Trees**



Staking or guying tree can be an important step to successful tree planting and initial establishment. However, this step has to be carried out properly to achieve desirable result and not to cause more harm than good to the public and the trees.

#### When should we stake trees?

Good trees with sizable root balls (usually with underground quying system) may not require staking. Staking to be used when necessary, e.g. on exposed windy site.

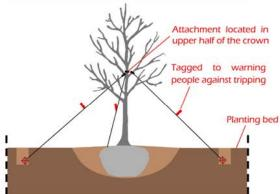
### Important notes about staking and guying trees

- Staking and guying should not stay too long and should be removed in general after establishment period.
- Do not drive stakes through root ball because this may damage roots.
- The stakes/guys ties should be inspected and adjusted regularly to avoid girdling of tree trunk.
- Avoid placing stakes or guying anchors outside planting bed as much as possible because they may become a tripping hazard to passers-by.

### How to stake/quy a newly planted/transplanted tree?

# 1. Staking Method For small trees, the number of stake (1 - 3 nos.) to be used depends on the wind direction and trunk diameters. Prevailing Wind Prevailing Wind Prevailing Wind

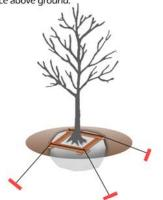
### 2. Tree-to-Ground Guying



Greening, Landscape and Tree Management Section Development Bureau

### 3. Underground Tree Guying

Provide support for trees without interfering with traffic or appearance above ground



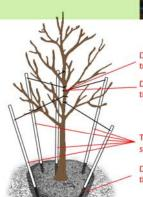
## Myths

The higher the stakes are attached to the tree, the more stable is the support to the tree.

The more support is installed; the more stable is the tree.



Tree grille can prevent toppling of tree.

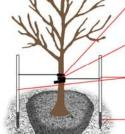


Do not stake too high to the

Do not fix guys directly and tightly on trunk

Too much staking for support

Do not drive stakes through root ball



### **Facts**

Stakes should be placed at around 1/3 or at a suitable height of the tree to allow some trunk movement.

Support should be used as few as possible. As staking/quying may restrict trunk movement, limits the development of the trunk and the root system, and therefore weakens the tree's stability in the long run.



should be Some flexibility because movement in wind encourages root growth and trunk taper development.

Tree grille is used to protect trees from root compaction only and would not provide structural support of tree. Tree grille may girdle the trunk if centre hole is



Stakes should be placed at around 1/3 or at a suitable height of the tree

Elastic ties should be used for when guying to permit movement of trunk

Stakes to be used as few as

Drive stakes vertically into the outer edge of planting hole, away from rootball



Edward F. Gilman, An Illustrated Guide to Pruning, 2nd edition, Delmar Cengage Learning, 2002

Harris, R.W., Clark, J.R., & Matheny, N.P., Arboriculture: Integrated Management of Landscape Trees, Shrubs, and Vines, 4th edition, Prentice Hall, Upper Saddle River, NJ, 2004

Smiley, E.T., and Lilly, S., Best Management Practices - Tree Support Systems: Cabling, Bracing, Guying, and Propping (Revised), International Society of Arboriculture, U.S., 2005.

Principles and Practices of Planting Trees and Shrubs, International Society of Arboriculture, U.S., 1997. Watson, Gary W. and Himelick E.B.,

Establishment and Maintenance of Landscape Plants II, Lacebark, Inc., 2006 Whitcomb, Carl E.,

Greening, Landscape and Tree Management Section Development Bureau